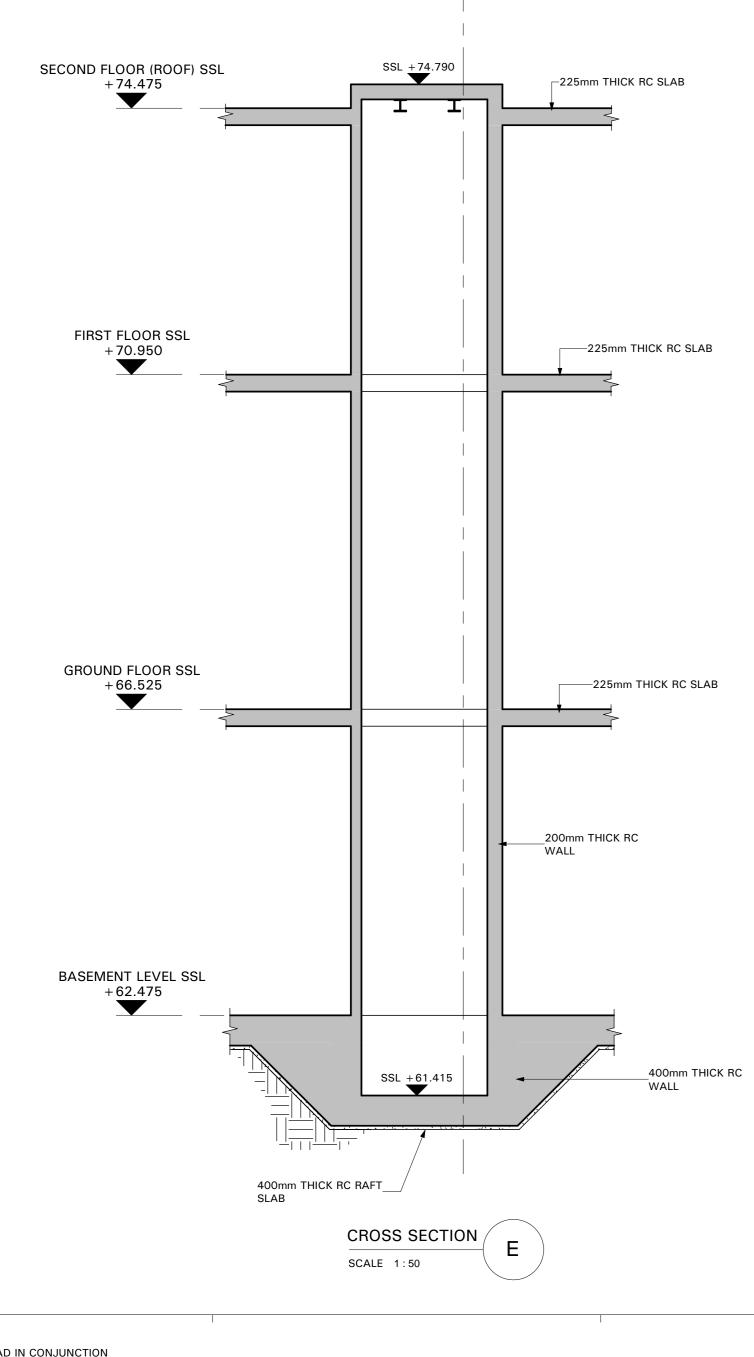
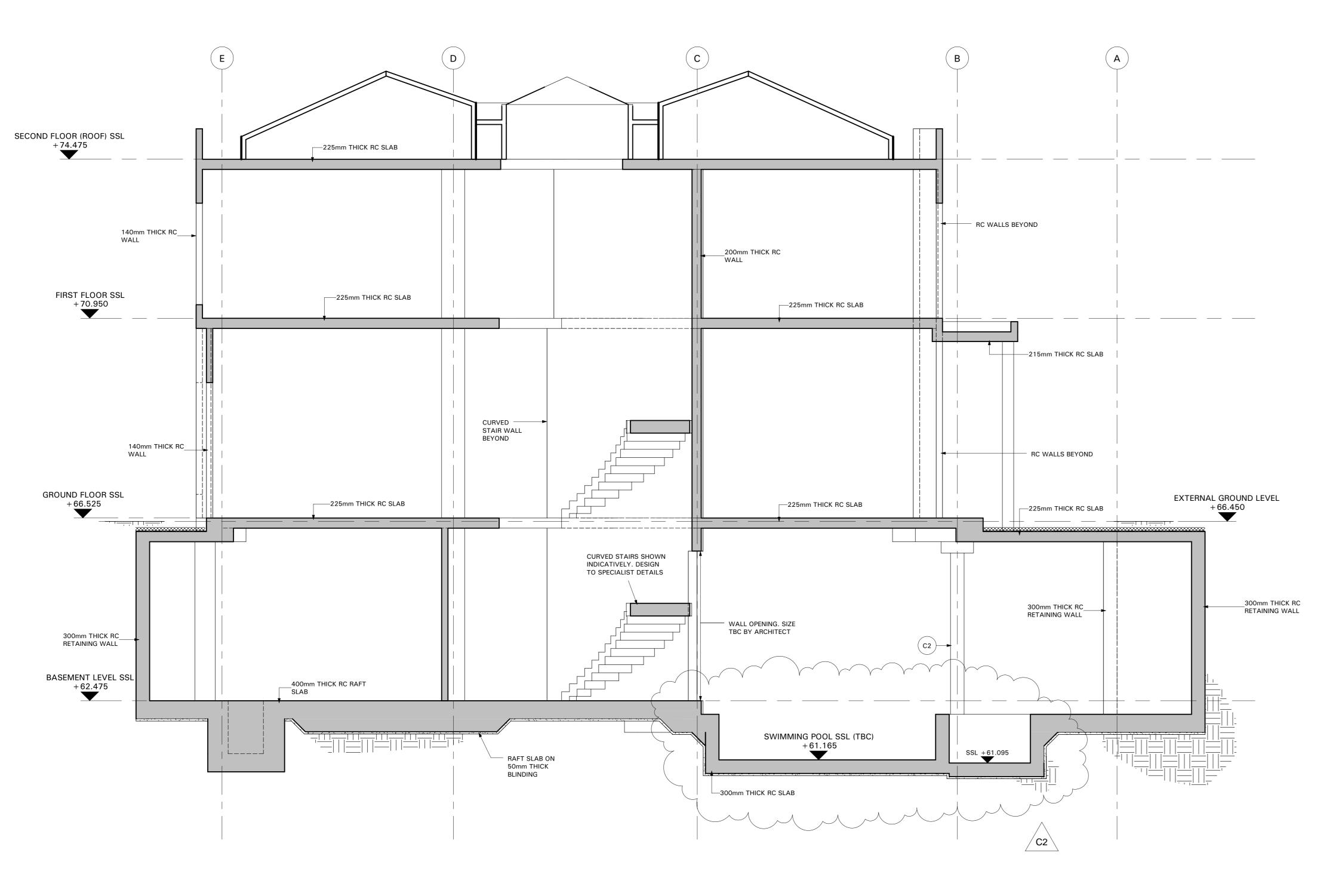
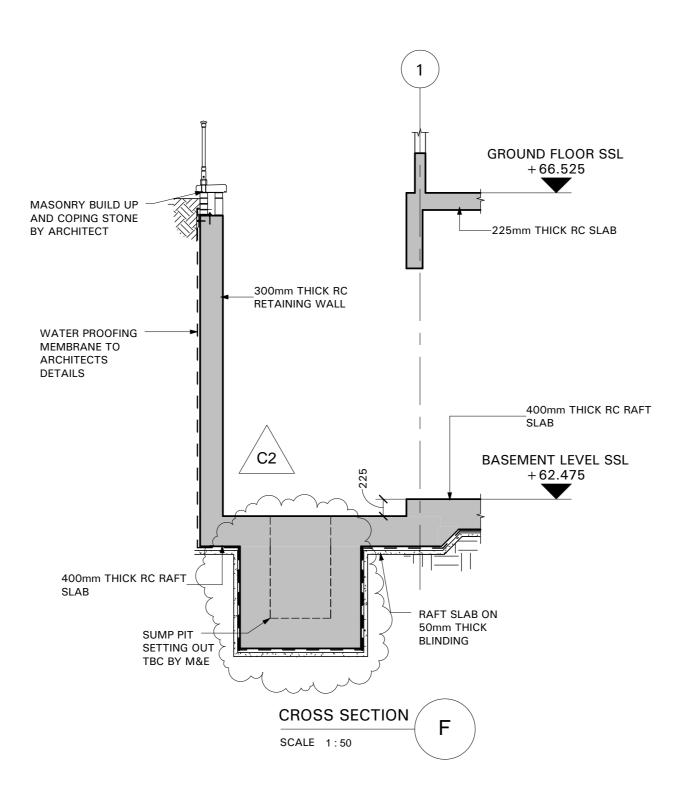
F:\Projects\5200 - 5299\5236 - Crossacres\11 Drawings\11.3 MBP\Current\Revit\MBP-5236 Revit Model.rvt

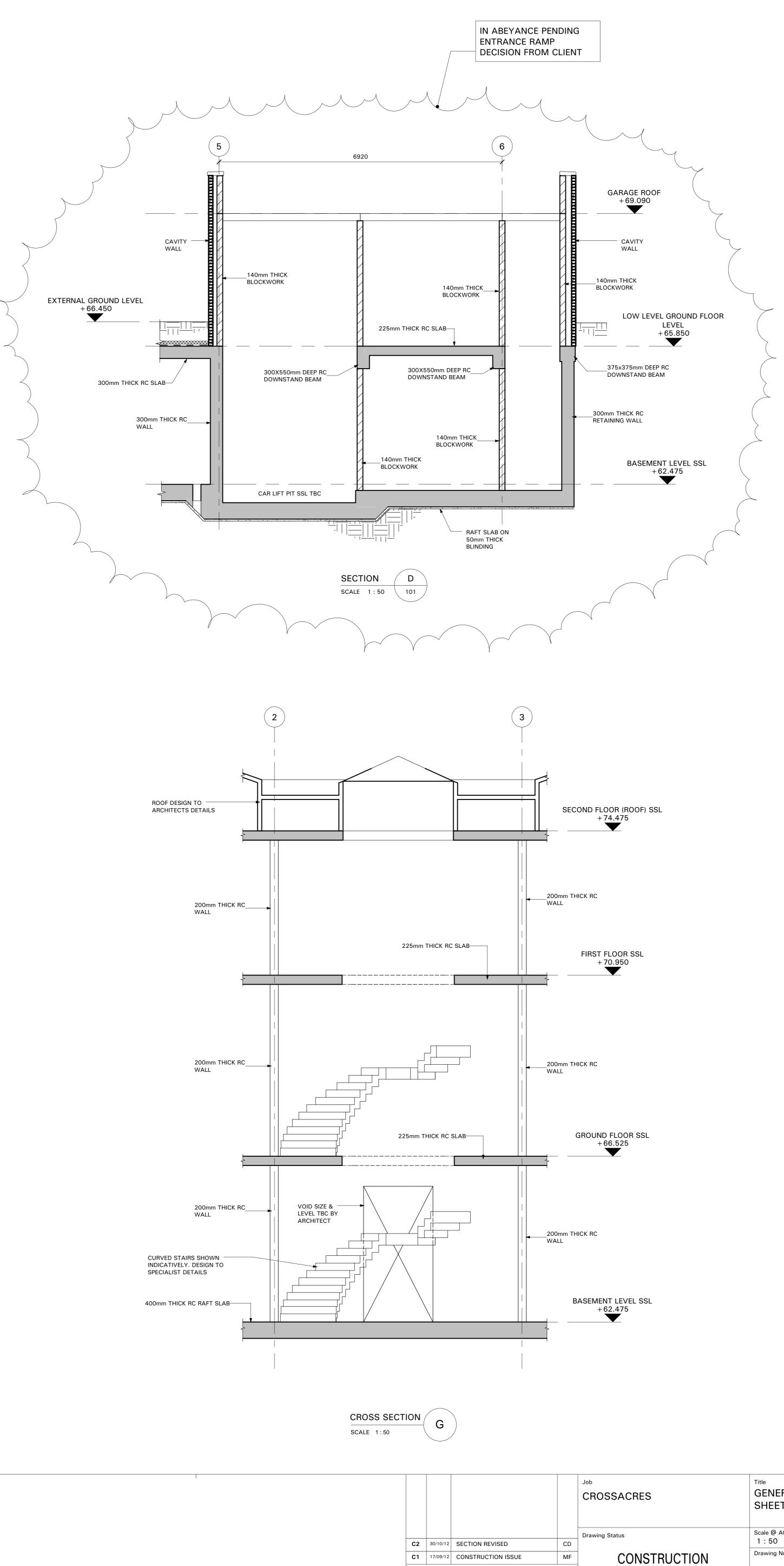






CROSS SECTION С SCALE 1:50





Rev Date Description

Bv

LEGEND:		
	EXISTING STRUCTURE TO BE RETAINED	
	NEW REINFORCED CONCRETE STRUCTURE	
// // // // //	NEW BRICKWORK	
	NEW LOADBEARING BLOCKWORK	
B1	NEW STEEL BEAM AND REFERENCE. REFER TO SCHEDULE FOR TYPE AND SIZE	
P1 P1 OR	NEW PADSTONE AND REFERENCE. REFER TO SCHEDULE FOR TYPE AND SIZE.	
C1	COLUMN REFERENCE	
¢	COLUMN BELOW SYMBOL	
	TWO-WAY SPAN OF RC SLAB. REFER TO LAYOUT FOR DEPTH.	
	ONE-WAY SPAN OF RC SLAB. REFER TO LAYOUT FOR DEPTH.	
~ >	PRECAST CONCRETE PLANKS	
<i>Ш</i>	SPAN OF 50x175mm DEEP GRADE C24 TIMBER JOISTS AT 400mm c/c WITH 1No. LAYER OF 18mm PLY SHEATHING TOP	
	STEP IN LEVEL SYMBOL	
L1	CAST IN CHANNEL FOR MASONRY SUPPORT ANGLE BY HALFEN OR SIMILAR. LENGTH TO SUIT CLEAR WINDOW OPENING.	
ABBREVIATIONS:		
FL - SSL - FFL - TOF - TOB - TOPC - TOS - TOW - L/L - H/L - CR -	FORMATION LEVEL STRUCTURAL SLAB LEVEL FINISHED FLOOR LEVEL TOP OF FLOOR TOP OF BEAM TOP OF PILECAP TOP OF STEEL TOP OF WALL LOW LEVEL HIGH LEVEL STEEL BEAM CRANK LINE	

COLUMN SCHEDULE			
REF.	SIZE	COMMENTS	
C2	300mm DIA. RC COLUMN		
C4	250mm DIA. RC COLUMN		
C5	200x510mm RC COLUMN		
C6	200x450mm RC COLUMN		
C7	300x620mm RC COLUMN		
BEAM SCHEDULE			
REF.	SIZE	COMMENTS	
B1	BEAM SIZE TBC		

MBP Michael Barclay Partnership GENERAL CROSS SECTIONS consulting engineers SHEET 2 105-109 Strand London WC2R 0AA Scale @ A0 1 : 50 Date By 07/12 CD Checked **T** 020 7240 1191 **F** 020 7240 2241 RM E london@mbp-uk.com Drawing Number Revision www.mbp-uk.com C2 5236 / 111 Michael Barclay Partnership LLP is a Limited Liability Partnership registered in England and Wales - Reg No OC 325164 - Registered address 105-109 Strand London WC2R OAA. Copyright Michael Barclay Partnership LLP © All rights described in chapter IV of the Copyright Designs and Patents Act 1988 have been generally asserted.